JUMITECH

DALI SI

Datasheet Sensor Interface

DALI module for the integration of sensors with relay output in DALI systems





Art. Nr. 89453850 Art. Nr. 89453850-1L

DALI SI Sensor Interface

Overview

- Module with switching input
- Easy integration of occupancy and movement sensors, contact switches, photoelectric barrier sensors etc.
- same behaviour as DALI CS
- types with input for potential free contact and input for mains voltage available
- multiple trigger sources due to simple external interconnection
- configurable schedule (light levels and hold times)

- configuration with DALI-Cockpit software
- multiple DALI SI and DALI CS modules can be installed on the same DALI-line and be used to control the same target range
- device is supplied directly by the DALIline
- the compact device is suitable for back box installation

Specification, Characteristics

type	DALI SI	DALI SI 1L
article number	89453850	89453850-1L

electrical data:

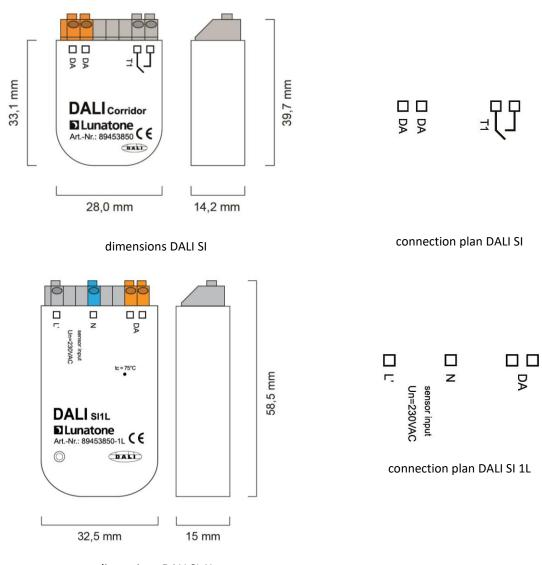
supply	via DALI-line	
typ. current consumption	2.9mA	
output	DALI	
control input	1 switching input for potential free contact	1 switching input for mains
galvanic isolation switching	No	Yes

technical data:

behaviour on input action	schedule, level and hold times configurable	
storing and transportation temperature	-20°C+75°C	
operational ambient temperature	-20°C+75°C	
connecting wire cross section	< 1.5 mm ²	
max. length of connecting wire	50 cm	up to 50m
protection class	IP20	
dimensions	40mm x 28mm x 14mm	59mm x 33mm x 15mm
mounting	back box	

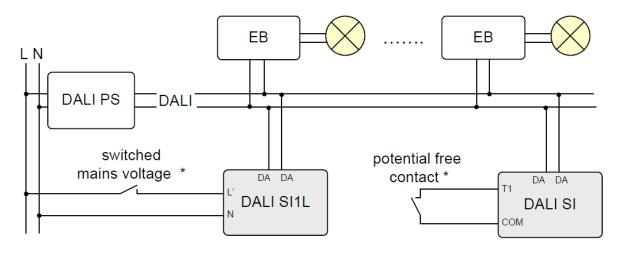
JUMİTECH

Dimensions&Connection:



dimensions DALI SI 1L

typical structure



* typical devices with switching contact: light barrier, motion sensor, relay, switch

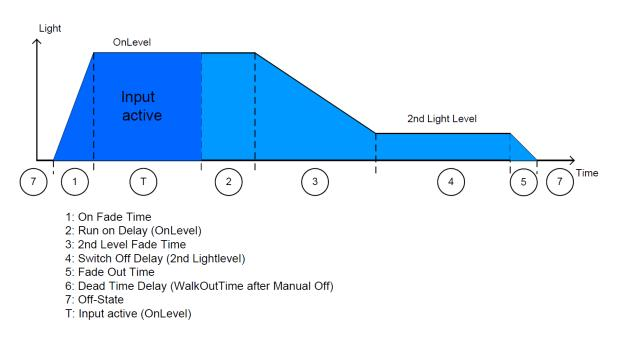
2018-04-05

Installation

- the DALI SI is suppled directly by the DALI-line (typ. current consumption: 2.9mA)
- the connection to the DALI-line is polarity-free
- the connection to the DALI-line is protected against overvoltage
- suitable for back box installation
- type dependent: input for potential free contact (DALI SI) or switching input for mains voltage (DALI SI1L)

Funktion

- configuration with DALI-Cockpit software
- configurable schedule (light level, hold time, fading)
- The schedule is (re-)triggered by actions on the sensor input
- the target range can be controlled by multiple DALI SI and DALI CS modules (devices are synchronized automatically)



schedule settings:



Hint: Identical commands will be sent to all destination addresses.

Purchase Order Information

Art.Nr. 89453850: DALI SI, sensor interface with potential free switching input, back box

Art.Nr. 89453850-1L: DALI SI 1L, sensor interface with switching input for mains voltage, galvanic isolation, back box

Additional Information

Datasheets and manuals https://jumitech/produkter


DALI-Cockpit – free configuration tool from Lunatone for DALI systems <u>http://lunatone.at/en/downloads/Lunatone</u> DALI-Cockpit.zip

Contact

Technical Support: support@jumitech.dk

Requests: salg@jumitech.dk

www.jumitech.dk



Disclaimer

Subject to change. Information provided without guarantee. The datasheet refers to the current delivery.